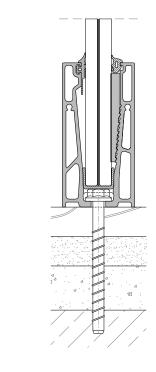
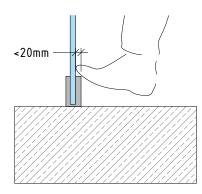
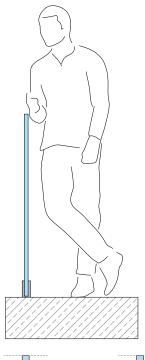
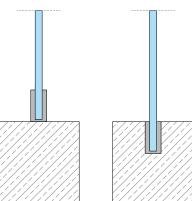
EB49 Glass balustrade system

A light frameless glass balustrade system, with aluminium base of 49mm width and without additional vertical support. Two different thicknesses of glass infill can be used. It can be installed on or into the floor level. Ideal for residential areas and areas not susceptible to overcrowding. Suitable for both internal and external areas.









Typologies

- Installing with channel mounted on floor
- Installing with floor integrated channel



Technical features

Two glazing infill options (13.5 mm and 17.5 mm)

Pre-drilled profiles option

Simple installation

Easy maintenance

Hardware accessories

Screws with hexagon head

EPDM gaskets

Two plastic wedges options

Surface treatment options

RAL colours

ETEM colours

Anodising

Wood effects

Quality Standards:

- QUALICOAT
- QUALIDECO
- QUALANOD

Production certificates

- EN ISO 9001
- OHSAS 18001



